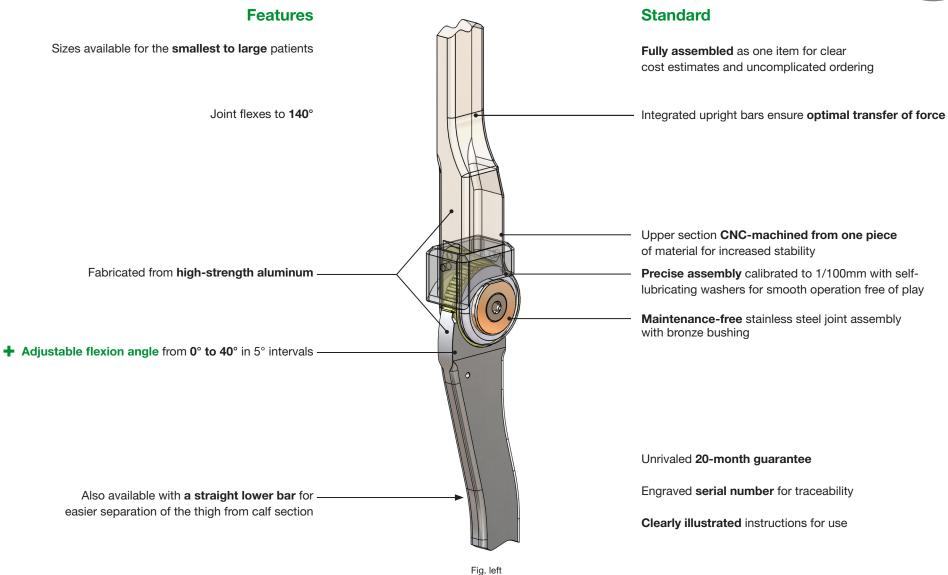
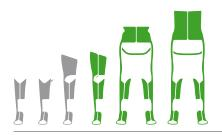
Klassik-Konso Knee Joint





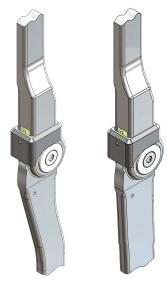


We recommend using our configurator to make your selection. The configurator considers, among other factors, weight to height ratios.



Weight Classification (body weight)

Article No.	KAFO	HKAFO/RGO
Klassik-Konso-22	up to 10 kg	up to 10 kg
Klassik-Konso-25	up to 20 kg	up to 15 kg
Klassik-Konso-28	up to 30 kg	up to 20 kg
Klassik-Konso-30	up to 35 kg	up to 30 kg
Klassik-Konso-32	up to 50 kg	up to 40 kg
Klassik-Konso-36	up to 70 kg	up to 50 kg
Klassik-Konso-40	up to 85 kg	up to 65 kg
Klassik-Konso-40-Plus	up to 85 kg	up to 85 kg



Width	Thickness	Drop Lock Thickness
22 mm	10,5 mm	15,0 mm
25 mm	13,0 mm	16,5 mm
28 mm	15,0 mm	19,5 mm
30 mm	16,0 mm	20,5 mm
32 mm	17,0 mm	21,0 mm
34 mm	17,0 mm	21,0 mm
40 mm	21,0 mm	26,0 mm
40 mm	22,0 mm	28,0 mm

Joint

Klassik-Konso contoured | Klassik-Konso straight

Modular









Posterior Offset







Noise Dampening